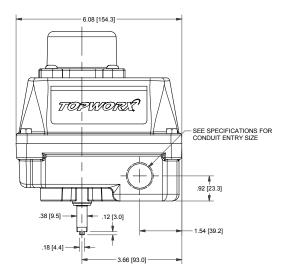
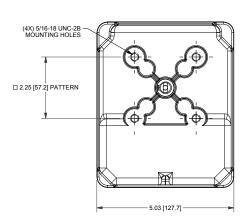

ADD 2.50 [83.5] IN HEIGHT TO ALLOW FOR REMOVAL OF LID 6.21 [157.8] 1.24 [31.5] .16 [4.0] -2.51 [63.8]







NAMEPLATE







CI I Div 2, Grps A-D; CI II Div 2, Grps F-G; Type 4X Ex nA nC IIC T6 Gc; Ex te IIIC T55°C Dc; IP67 -40°C \leq Ta \leq 50°C SWITCH: SPDT 4A/120VAC; 3A/24VDC Hermetically Sealed

Model #:

Telemetering Equipment for use in Hazardous Locations WARNING: Substitution of components may impair suitability for use in Class 1, Division 2 or Zone 2 environments. Must be known to be non-hazardous area before servicing. Clean only with damp cloth.

AVERTISEMENT: La substitution de composants peut

AVERTISSEMENT: La substitution de composants peur altérer l'aptitude pour une utilisation dans Classe I, Division 2 environnements. Dolvent être connus pour être des zones non dangereuses avant l'entretien.

TopWorx 3300 Fern Valley Road Louisville, KY 40213 USA www.topworx.com Serial #:





MODEL NUMBER

DXR-L22GNES

PRODUCT LINE

Switchbox DXR

SPECIFICATIONS

Enclosure Composite resin

Bus/Sensor (2) GOTM Switches SPDT hermetic seal

Area Classification Non-incendive

Visual Display Standard 90° Green OPEN, Red CLOSED

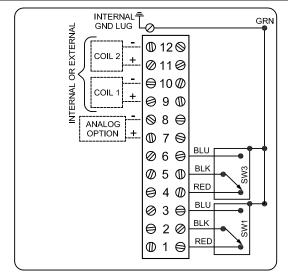
Shaft NAMUR 304 stainless steel

Conduit Entries (2) $\frac{3}{4}$ NPT O-Rings Silicone

Pilot No pilot device(s)
Spool Valve No spool valve
Valve Cv No valve Cv
Manual Override No manual override
Regional Certification No regional certification

N Switch No N Switch

WIRING DIAGRAM



Current as of April 12, 2017 - Subject to change without notice.

TOPWORX

3300 Fern Valley Road Louisville, KY 40213 (502)969-8000 PH (502)969-5911 FAX www.topworx.com

